


DC88X DOUBLE CYLINDER E132HX - E142HX - E152HX






DOUBLE CYLINDER E132HX - E142HX - E152HX







All images in this brochure are indicative and not binding.

DOUBLE CYLINDER E132HX - E142HX - E152HX

Double cylinder 2 feeds machine for the production of men's, women's and children's socks in ribs, plain knit, links and links jacquard. Needleneedle single-magnet selection for several rib, links and links jacquard patterns. Tuck knitting option on first feed of lower cylinder. Brushless motor incorporated in the column with variable heel and toe reciprocating motion. 2 selection points instead of pickers and needle droppers. Electronic size control by automatic adjustment of the stitch. Available in 3" 1/2, 3" 3/4 and 4" diameters and gauge from 7 to 22. SbyS linking machine with different needle thickness according to machine gauge.

- Needle-needle single-magnet selection instead of pickers and needle droppers and links drums for different rib and links patterns.
- Simplified shell/skirt with less mobile cams used only in the closed toe procedure
- > Takedown with electronic control and size self adjustment
- Stitch cams with independent stepper motors
- Easier sinkers maintenance thanks to the rotating knitting head
- Toe linking performed by SbyS linking machine

MACHINE DIMENSIONS



Length 116 cm + yarn creel 69 cm Depth 111 cm + yarn creel 60 Height 226 cm

MACHINE WEIGHT



Machine ca. 460 Kg Yarn creel ca. 30 Kg

DOUBLE CYLINDER 132HX - E142HX - E152HX

TECHNICAL DATA

MODEL	CYLINDER DIAMETER	GAUGE	NEEDLE THICKNESS
E132HX	3"1/2	from 9 to 22	0.5 - 0.6 - 0.7 mm
E142HX	3"3/4	from 9 to 22	0.5 - 0.6 - 0.7 mm
E152HX	4"	from 7 to 22	0.5 - 0.6 - 0.7 - 0,9 mm

Above data are indicative and not binding.

STANDARD DEVICES

- Needle-needle single-magnet electronic selection system;
- Sock downtake with downwards movement control;
- Automatic turning device;
- Multi-stiffening by means of stepper motor;
- High heel by means of single-magnetic selection;
- Sinker cap with internal lubrication;
- 6 pneumatic yarnfingers;
- 4-rod take-up device;
- Suction valve controlled with stepper motor;
- Tail knitting at the start of the sock;

OPTIONAL DEVICES

- Fan
- Picot welt
- Size electronic control
- Split device
- Pneumatic yarnfinger number 7
- First yarnfinger positioning at feeds 5,6 and 7
- Second yarnfinger positioning at feeds 2,3 and 4
- Lycra plating
- Bare Lycra

- 6-rod take-up device
- Yarn brake discs opener 1 and 2
- Prearrangement for YoYo feeder
- Prearrangement for LGL feeder
- Spyder sensors
- Cassefils mechanical sensors
- Knots electric sensors
- Ethernet board

SUITABLE YARNS

The machine is designed to be used with the following yarns:

Natural fibersSyntetic yarnElastic yarn

POSSIBLE KNITTING

The standard machine can perform the following knittings

- Plain knit
- Rib
- Links
- Tuck stitch on lower cylinder

DOUBLE CYLINDER 132HX - E142HX - E152HX



NUMBER OF COLORS

Number of colors	1 color on the same course Up to 6 colors on first feed Up to 3 colors on second feed
------------------	---

PERFORMANCES

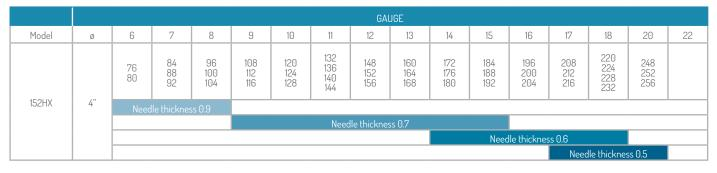
	4" CYLINDER DIAMETER						
GAUGE	14 (needle thickness 0.7)						
	LINKS = 340 Rpm						
	Rib and plain knit = 380 Rpm						
KNITTING FEATURES	Tuck stitch = 260 Rpm						
	Reciprocated motion = 360 Rpm						

Above data are indicative and not binding.

GAUGE

	GAUGE															
Model	ø	6	7	8	9	10	11	12	13	14	15	16	17	18	20	22
132HX	3"1/2				96 100 104	108 112	116 120 124	128 132 136	140 144 148	152 156	160 164 168	172 176 180	184 188 192	196 200	216 220 224	240
							Need	lle thickne	ss 0.7							
											Need	lle thickne	ss 0.6			
	Needle thickness 0.5															

	GAUGE																
Model	ø	6	7	8	9	10	11	12	13	14	15	16	17	18	20	22	
	3"3/4				104 108	112 116 120	124 128 132	136 140 144	148 152 156	160 164 168	172 176 180	184 188 192	196 200 204	208 212 216	232 236 240		
							Need	lle thickne	ss 0.7								
					Needle								e thickness 0.6				
	Needle thickness 0.5																



Above data are indicative and not binding.

DISCLAIMER:

For gauges lower or higher then those in the chart, their maximum speed must be reduced by 10–15%. Should you use staple fiber, maximum speed has to be detected each time according to the yarn and the item to be produced.



DOUBLE CYLINDER 132HX - E142HX - E152HX

NOISE LEVEL

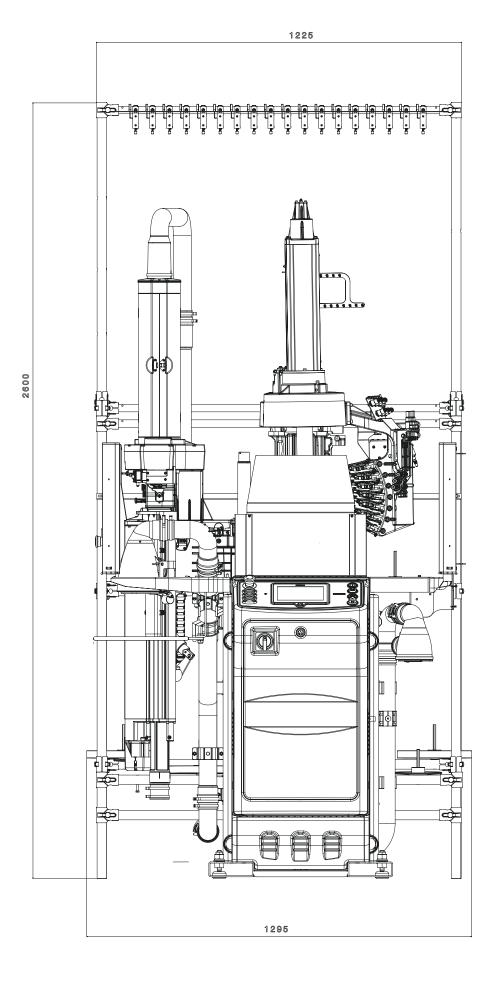
Machine average noise level, suction included LpA=81.9 dB LwA=99 db

LUBRICANTS

Average consumption for 100 dozens= 330 gr. Lonati recommends: Kluber Madol 183 Supreme - Fuchs Renolin Trax 16 C

GREASE

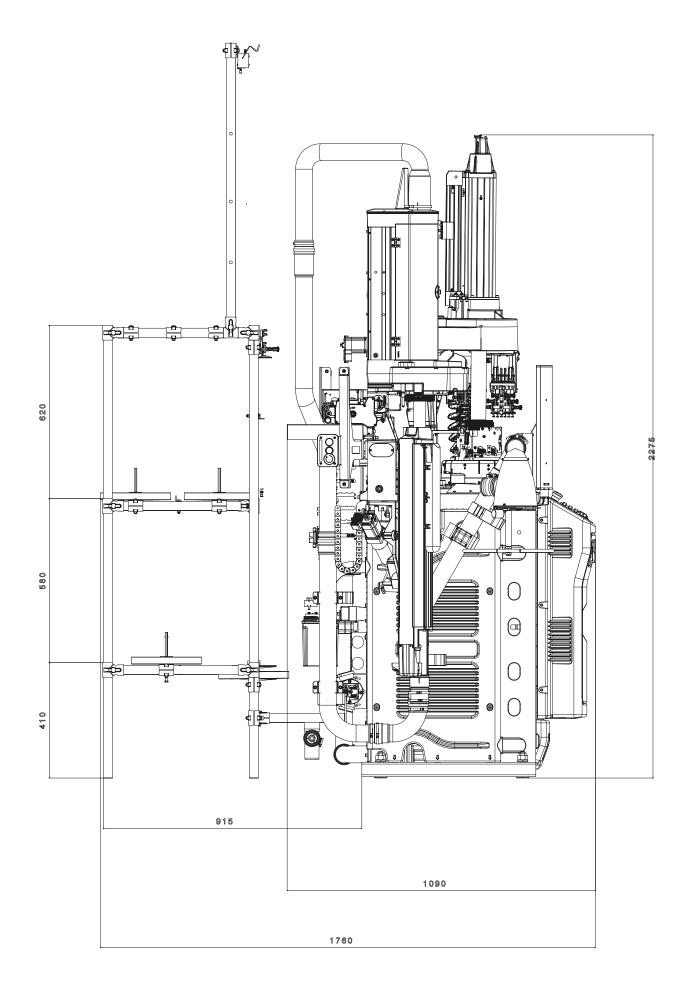
For seals, bearing etc Lonati recommends: Damping grease Nyogel 774F



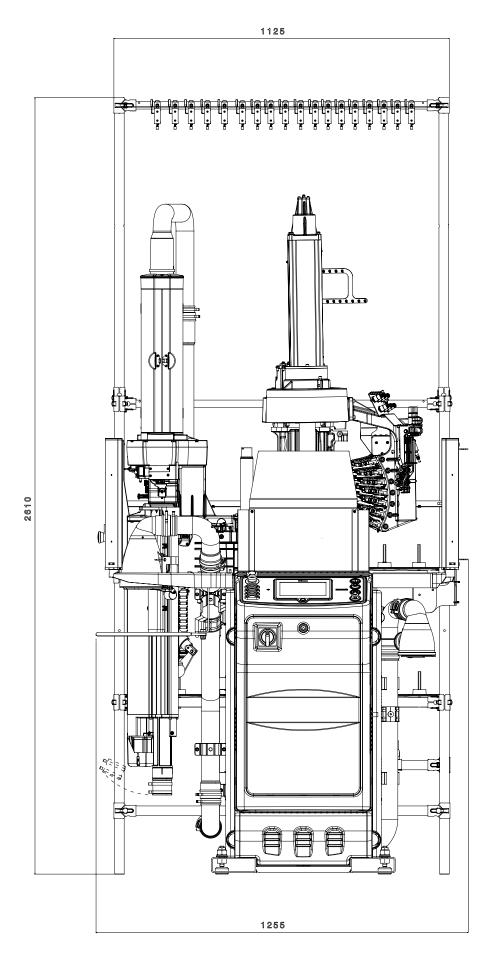
FRONT VIEW Machine dimensions + 16 positions yarn creel.

NOTE:

The picture may show fittings and equipment that are supplied on demand and not.



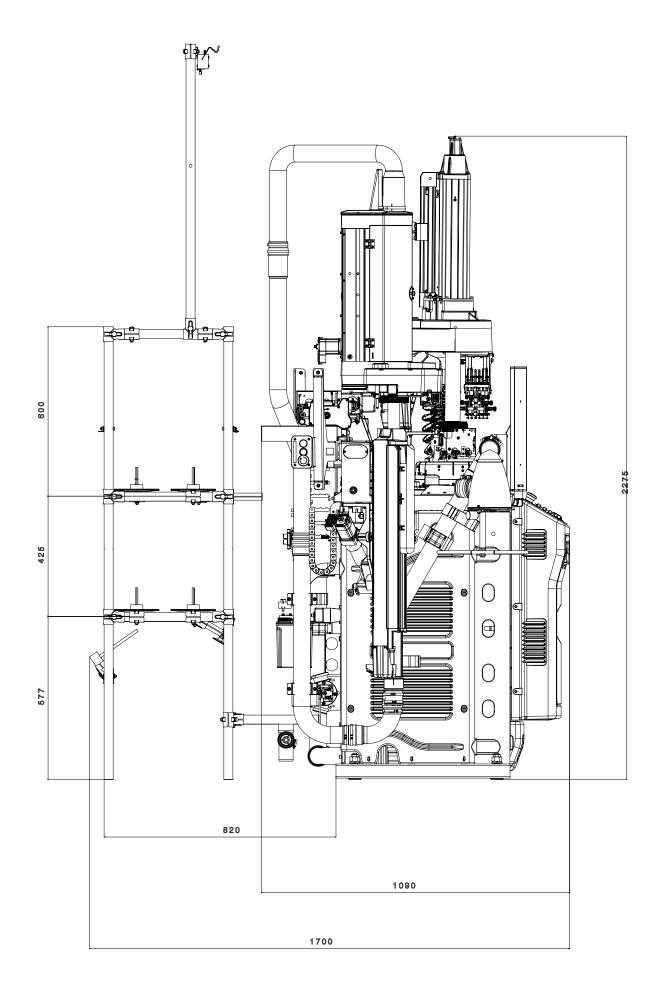
SIDE VIEW Machine dimensions + 16 positions yarn creel.



FRONT VIEW Machine dimensions + 18 positions yarn creel.

NOTE:

The picture may show fittings and equipment that are supplied on demand and not.



SIDE VIEW Machine dimensions + 18 positions yarn creel.







LONATI SPA

Via Francesco Lonati, 3 | 25124 Brescia (Italy) Tel. +39 03023901 | Fax +39 030 2310024 C.F.: 01469680175 | P.iva: 02096730961 info@lonati.com - www.lonati.com